

NC Department of Health and Human Services NC Nurse Aide I Curriculum

> Module B Infection Prevention

> > July 1, 2024

1

Objectives

- Relate the chain of infection to the work of a nurse aide in long-term care facilities
- 2. Explain the concept of breaking the chain of infection and its importance to infection prevention
- 3. Compare Standard Precautions and Transmission-based Precautions
- 4. Discuss the use of Personal Protective Equipment by the nurse aide
- 5. Explain why residents in long-term care facilities are at risk for infection

NCDHHS/DHSR/HCPEC | Module B Infection Prevention | July 2024

2

Infection Prevention

Perform Hand Hygiene



Use Personal Protective Equipment (PPE)



NCDHHS/DHSR/HCPEC | Module B Infection Prevention | July 2024

Infection

- A disease or a condition that occurs when harmful germs get into the body and grow in number
 - Urinary tract infection (UTI)
 - Skin infection
 - Respiratory infection
 - Gastrointestinal infection (GI)
- Two types of infection
 - Localized
 - Systemic

NCDHHS/DHSR/HCPEC | Module B Infection Prevention | July 2024

4

Localized Infection

- One body part with limited symptoms
- Symptoms
 - -Painful
 - -Red
 - -Hot to touch
 - -Puffy
 - -Drainage



NCDHHS/DHSR/HCPEC | Module B Infection Prevention | July 2024

5

Systemic Infection

- Entire body part or system
- Symptoms
 - -Fever
 - -Chills
 - -Fatigue
 - -Nausea
 - -Vomiting



NCDHHS/DHSR/HCPEC | Module B Infection Prevention | July 2024

Respiratory Infection Symptoms

- How do you feel when:
 - -someone coughs or sneezes on you?
 - -someone hands you a moist, crumpled up, used tissue with yellow, thick, slimy globs of mucus on it?
 - -you sit next to someone having fever and chills?



NCDHHS/DHSR/HCPEC | Module B Infection Prevention | July 2024

7

Bladder Infection

 What kind of symptoms do you think a female resident would have if she had a bladder infection?



NCDHHS/DHSR/HCPEC | Module B Infection Prevention | July 2024

8

Bladder Infection Symptoms

- Fever and chills
- Pain during urination
- Urine that has a bad or strong odor
- Urine that appears to contain blood
- "My urine smells bad and it hurts when I use the bathroom"

NCDHHS/DHSR/HCPEC | Module B Infection Prevention | July 2024

Stomach Infection

What kind of symptoms do you think a resident with a stomach infection will experience?



NCDHHS/DHSR/HCPEC | Module B Infection Prevention | July 2024

10

Have you ever had someone vomit on you?

- Have you ever had to clean up after someone has vomited?
- How did you feel if you got the vomited liquid on your hand?
- What did you do?

11

Microorganisms

- Also called germs
- Live almost everywhere
- Are sometimes helpful and sometimes harmful
- What do they need to survive?





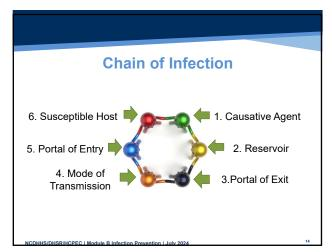
Medical Asepsis

- · Also called clean technique
- Used to remove or destroy microorganisms and prevent the spread of infection



NCDHHS/DHSR/HCPEC | Module B Infection Prevention | July 2024

13



14

1st Link – Causative Agent • A harmful germ that causes an infection • Can be a bacteria, a virus, a fungus, or a parasite Viruses such as COVID - 19 Staphylococcus from skin smear of unwashed hands Streptococcus is the leading cause of pneumonia

2nd Link - Reservoir

When reservoir is a person, harmful germs may live and multiply in the

- Blood
- Skin
- Digestive tract
- · Respiratory tract

Can you look at a person and always tell if the individual has as infection?

NCDHHS/DHSR/HCPEC | Module B Infection Prevention | July 2024

16

2nd Link - Reservoir

People as reservoirs for harmful germs

- 1st group people who are not infected
- 2nd group people who are infected and show symptoms
- 3rd group people who are carriers; are not showing symptoms, but can still infect you

NCDHHS/DHSR/HCPEC | Module B Infection Prevention | July 2024

17

2nd Link - Reservoir

- The key to preventing you, your coworkers, and your residents from becoming infected, is to treat <u>everyone</u> – as possible reservoirs or hiding places for harmful germs
- Treat all body fluids as infectious germs

NCDHHS/DHSR/HCPEC | Module B Infection Prevention | July 2024

3rd Link – Portal of Exit

Ways harmful germs escape from the reservoir include:

- Nose and mouth
- Gastrointestinal tract
- Skin





NCDHHS/DHSR/HCPEC | Module B Infection Prevention | July 2024

19



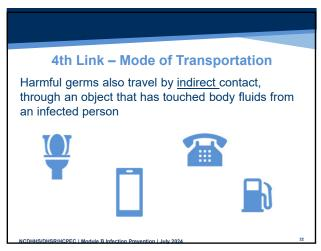
20

4th Link - Mode of Transportation

Harmful germs travel by <u>direct contact</u> with body fluids where germs live

- Blood
- Sputum
- Pus or wound fluid
- Saliva
- Stool
- Vomit (emesis)

NCDHHS/DHSR/HCPEC | Module B Infection Prevention | July 2024



22

4th Link - Mode of Transportation

- Other ways that germs travel are through infected animals
 - The virus is in the saliva, such as rabies
 - The virus enters the body of humans through broken skin or through the eyes, nose or mouth
- · Insect bites
- Food
- Water

23

5th Link – Portal of Entry

- Any opening on a person's body that allows harmful germs to enter
- Examples include:
 - Nose and mouth
 - Gastrointestinal tract
 - Skin
- · Portals of entry are also portals of exit

NCDHHS/DHSR/HCPEC | Module B Infection Prevention | July 2024

6th Link - Susceptible Host

- A person who does not have an infection now, but is at risk for becoming infected from harmful germs
- Reasons why a person's body cannot fight off infection include the following:
 - Age
 - Chronic illness
 - Fatigue
 - Open cuts/skin breakdown
 - Poor nutrition
 - Stress

NCDHHS/DHSR/HCPEC | Module B Infection Prevention | July 2024

25

Residents living in long-term care facilities are more likely to get an infection than other people who live in our community.



NCDHHS/DHSR/HCPEC | Module B Infection Prevention | July 2024

26

Chain of Infection

- The nurse aide has a huge responsibility to protect self, family and residents from harmful or potentially deadly infections
- If any link in the chain of infection is broken, the chance of new infection can be prevented



Breaking the Chain of Infection

If YOU can break any link in the chain, YOU can prevent a new infection

- Break the 1st link, the infectious agent, by getting an immunization against flu
- Break the 2nd link, the reservoir, by staying home from work when you are sick
- Break the 3rd link, the portal of exit, by covering your mouth and nose when you sneeze



NCDHHS/DHSR/HCPEC | Module B Infection Prevention | July 2024

28

Breaking the Chain of Infection

- Break 4th link, the mode of transmission, by washing your hands
- Break 5th link, the portal of entry, by covering an open sore with a bandage
- Break 6th link, the susceptible host, by eating a proper diet



NCDHHS/DHSR/HCPEC | Module B Infection Prevention | July 2024

29

Health Care-Associated Infection (HAI)

- Infection acquired while in a hospital (also called nosocomial infection)
- Infection can also be acquired in other health care facilities



Centers for Disease Control and Prevention (CDC)

- Agency of the federal government
- In charge of control/prevention of disease
- Designed as a two-level way to protect the public
 - -Standard Precautions
 - -Transmission-based Precautions

31

Standard Precautions

- 1st level is to prevent and control infections
- Basic tasks that health care workers must do when caring for each and every resident in order to prevent and control the spread of infection
- All body fluids, non-intact skin and mucous membranes are treated as if infected

NCDHHS/DHSR/HCPEC | Module B Infection Prevention | July 2024

32

Review of Terms

- Body fluids
 - -Blood, saliva, tears, urine, stool, emesis
- · Non-intact skin
 - -Cuts, scratches, sores
 - -Portal of exit and portal of entry
- Mucus membranes
 - -Linings of the body such as eyes, nose, mouth, rectum

Importance of Standard Precautions

- Why must Standard Precautions be used with <u>each</u> and <u>every</u> resident?
- Following Standard Precaution Rules prevents self, visitors, family, co-workers, residents and other members of the health team from getting infections



NCDHUS/DUSP/HCDEC | Modulo B Infaction Provention | July 2024

34



Hand Hygiene



- The Centers for Disease Control and Prevention (CDC) defines hand hygiene as washing your hands with:
 - Soap and water, which is the best way to remove all types of germs and chemicals
 - -If soap and water are not available, use an alcohol-based hand sanitizer (hand rub) with at least 60% alcohol

NCDHHS/DHSR/HCPEC | Module B Infection Prevention | July 2024

35

Performing Hand Hygiene

- Handwashing is the #1 way to stop the transmission of infection!
- Performing hand hygiene correctly is the single most important thing the nurse aide can do to prevent the spread of infection



Hand Hygiene – Where?



Nurse aides must perform hand hygiene at the point of care

NCDHHS/DHSR/HCPEC | Module B Infection Prevention | July 2024

37

Hand Hygiene – CDC Recommendations

Wash hands with alcohol-based hand rub or soap & water:

- Immediately before touching a resident
- Before performing aseptic task or handling invasive medical devices
- Before moving from work on soiled body site to clean body site on the same resident
- After touching a resident or their environment
- After contact with blood, body fluids, or contaminated surfaces
- · Immediately after glove removal

38

Perform Hand Hygiene

- Arrival at work
- After using restroom
- · Before and after eating
- · Before and after gloving
- Before touching clean linen
- · When your hands are soiled
- After handling trash
- Touching objects/people

Perform Hand Hygiene

- · After cleaning up blood or body fluids
- · Before and after using shared medical equipment
- Leaving work
- · Returning home
- · Blowing nose or sneezing
- Touching hair or body parts
- After handling trash

NCDHHS/DHSR/HCPEC | Module B Infection Prevention | July 2024

40

Hand Wash or Hand Rub?

Use Hand Rub

Use Hand Wash

- Before and after
- handling food Before and after routine resident care
- · Before and after eating · If hands are visibly dirty
 - After using restroom
 - · After blowing nose
 - · After sneezing in hands

41

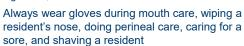
Personal Protective Equipment (PPE)

- A group of items used to block harmful germs from getting on skin and clothes
- Used to keep blood, urine, stool, saliva, and other body liquids off the skin and clothes
- Type of PPE nurse aide wears depends on:
 - -What is being done
 - -What kind of contact there will be with blood, body fluids, non-intact skin, and mucus membranes

Personal Protective Equipment (PPE)

Gloves should be worn when there is the possibility of:

- · Contact with blood and body fluids
- · Non-intact skin, such as sores, cuts
- Mucus membranes such as eyes, nose, genitals, rectum



NCDUUS/DUSP/UCDEC | Modulo B Infaction Provention | July 2024

43

Personal Protective Equipment (PPE)

- Gown should be worn when there is the possibility of contact with blood and body fluids, beyond the gloved hand
- Wear a gown when changing and disposing of soiled bed linen, gown, pads, or bandages that may come into contact with your skin beyond the gloved area or your clothes



NCDHHS/DHSR/HCPEC | Module B Infection Prevention | July 2024

44

Personal Protective Equipment (PPE)

Mask should be worn when there is the possibility of breathing in harmful germs through the nose and mouth

Wear a mask to protect self when a resident has an illness that is transmitted by droplets and when you have a cough or cold symptoms



Sharps

Sharps are items that have corners, edges, or projections that can cut or pierce the skin

- Wear gloves and be careful
- Do no jab self when using sharps



NCDHHS/DHSR/HCPEC | Module B Infection Prevention | July 2024

46



NEVER, EVER re-cap a needle or other sharp object



NCDHHS/DHSR/HCPEC | Module B Infection Prevention | July 2024

47



NEVER, EVER put anything sharp in a regular trashcan



Disposal of Sharp Items

ALWAYS put anything sharp in a sharps container



NCDHHS/DHSR/HCPEC | Module B Infection Prevention | July 2024

49

Spills on the floor...what do I do now?

- Put on gloves
- Absorb spill
- Clean area
- Discard waste in appropriate container
- Apply disinfectant to area
- Place a warning cone or sign in area



IODUNO DUODINO DE OLIVERA DE LA CARLA DEL CARLA DE LA CARLA DE LA CARLA DE LA CARLA DEL CARLA DE LA CA

50

Spills on Floor

Why are spills on the floor involving body fluids especially dangerous in a long-term care facility?



Spills on Surfaces

Clean, clean, clean...

- Any time blood or body fluids get on any surface
- Use products available where you work
- Follow facility procedures and product instructions



NCDHHS/DHSR/HCPEC | Module B Infection Prevention | July 2024

52

Transmission-based Precautions

- 2nd level to prevent and control infections
- Specific tasks and measures must be taken for specific types of infections
- 3 Types:
 - -Contact Precautions
 - -Droplet Precautions
 - -Airborne Precautions



NUMBER OF THE PROPERTY OF THE

53

Contact Precautions

- Purpose is to prevent spread of harmful germs spread by direct contact
- PPE = Standard Precautions + Gown
 - + Gloves
- Examples
 - Methicillin-resistant Staphylococcus aureus (MRSA)
 - Norovirus



Droplet Precautions Purpose is to prevent spread of harmful germs that travel by air

55

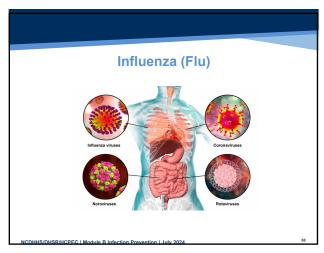
Airborne Precautions

- Purpose is to prevent spread of harmful germs that travel in the air at a distance
- Harmful germs can float around for a while and can be carried by moisture, air currents, and dust
- PPE = Standard Precautions + Respirator (depending on disease)

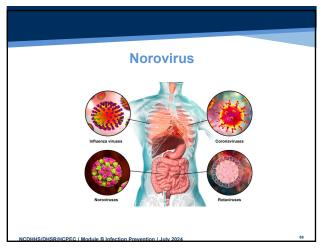
NCDHHS/DHSR/HCPEC | Module B Infection Prevention | July 2024

56

Outbreaks Influenza and norovirus are dangerous for people aged 65 and older With the company of the company



58



59

Bloodborne Infections

- Hepatitis B (HBV)
- Hepatitis C (HBC)
- Human Immunodeficiency Virus (HIV)
- Infection comes from bloodborne pathogens through accidental puncture wounds from needles or sharp objects and direct contact with infected blood

Bloodborne Pathogens

Hepatitis B Virus (HBV)

- -A disease of the liver
- About 1/3 of people infected with HBV do not show symptoms
- Can live outside body on equipment or on surfaces for 7 days and infect during that time



NCDHHS/DHSR/HCPEC | Module B Infection Prevention | July 2024

61

Bloodborne Pathogens

- Hepatitis C (HCV) is also transmitted through blood or body fluids
- There is no vaccine for Hepatitis C




NCDHHS/DHSR/HCPEC | Module B Infection Prevention | July 2024

62

Protect Yourself and Others

- Always wear gloves when there is a chance of exposure to blood
- Handle used sharps carefully and discard appropriately
- Follow facility's exposure plan if any part of body is exposed to blood or stuck with contaminated sharp
- Post-exposure







Deleted 'it' (was the fourth word in second bullet). Jones, Jim, 2023-11-02T16:01:57.720 JJO





