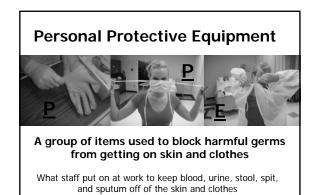
Infection Control in Adult Care Homes

Section 3 (Part 2)

Breaking the Chain of Infection Activities and Skills

Objectives

- Discuss the use of Personal Protective Equipment by the staff.
- Demonstrate procedures important to the prevention of infection in adult care homes – donning/removing gloves, gowns, and mask.







How will I know which equipment I will need?





The most common type of PPE that you will wear while working at an adult care home

- Non-sterile (clean) gloves made of different materials, such as latex and vinyl
- Come in different sizes

Gloves - Rules

- Wear once and throw away
- Always work from clean before touching contaminated
- Change gloves if move from contaminated area to clean area
- Change immediately if dirty or torn
- Take gloves off carefully and do not touch skin or clothes with dirty side
- Do not touch anything with dirty gloves that others may touch without gloves
- Never touch face when wearing gloves
- Wear comfortable size

Gloves - When to Wear

- Whenever you think you will come into contact with blood or body fluids
- Whenever you think you will come into contact with non-intact skin
- Whenever you think you will come into contact with mucus membranes

YOU MUST WEAR GLOVES



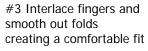




How to Don Gloves



#4 Carefully look for tears, holes, or discolored spots





When Donning Gloves

Special Notice: When you must wear gloves and gown, ensure that each glove is extended over the gown cuff







glove inside-out



How to Remove Gloves

#3 Hold the removed glove in opposite gloved hand





#4 With the ungloved hand, slide 1 or 2 fingers under the wrist of the other glove 15

How to Remove Gloves





#5 Peel off second glove from inside, creating a bag for both gloves









Gowns - When to Wear

- When care worker may be exposed to blood or body fluids beyond the gloves
- When changing and disposing of soiled bed linen, gown, pads, or bandages may soil skin and clothes beyond the gloves
- When having direct contact with resident on Contact Precautions

How to Don a Gown

#1 Select correct type and size of gown

#2 Without shaking, open gown, holding it in front of self



#3 Slip arms into sleeve and pull gown on

21



#4 Tie neck tie into a bow









How to Remove a Gown




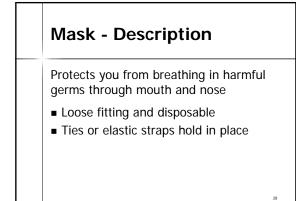
#3 Turn contaminated outside of gown to the inside

#4 Fold or roll into a bundle, with the contaminated side on the inside









Masks – Rules and When to Wear

- Wear once and throw away
- Should fit snugly over nose and mouth
- Change right away if wet, dirty, or torn
- Take off carefully and do not touch skin or clothes with dirty side
- Take off before leaving resident's room

Wear when caring for resident who is on Droplet Precautions

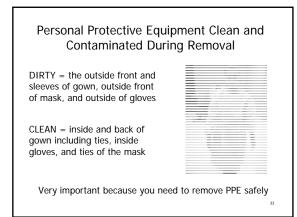
How to Don a Mask

- #1 Select mask and place over nose, mouth, and chin
- #2 Fit flexible nose piece over nose bridge
- #3 Secure on head with ties or elastic









What do you do when you get blood or body fluids on your skin?

34

